Richter Sealless Chemical Magnetic Drive Pumps



Up to 600 m³/h Reinforced plain bearing engagement

ar ar

Linings PFA/PTFE, PFA-L, PE, PFA-P





MNK, MNK-B



Richter sealless chemical magnetic drive pumps

Fields of application

Conveyance of corrosive, hazardous and pure media in the chemical, pharmaceutical and petrochemical industries, semi-conductor production, water treatment, pulp, metal processing and waste disposal/recycling industries.

- The Richter MNK series is rated
- for medium to most difficult operating conditions
- for media where stainless steel, iron silicon alloy and others do not have sufficient corrosion resistance
- as an alternative to pumps made of expensive exotic metals (Hastelloy[®], Monel, tantalum etc.)
- for solids-laden, crystallising, toxic, hot or otherwise critical media

Design

Single-stage, plastic-lined, magnetic drive chemical centrifugal pump. Dimensions and performance data to EN 22858/ISO 2858/ISO 5199.

Heavy-duty horizontal design. Sealless. Eddy-current-free. FDA-conformity.

Alternatively as

- close-coupled design MNK-B
- ANSI series MNKA/MNKA-B
- self-priming MNK-S
- vortex pump MNK-X

High-purity media

e.g. in the pharmaceutical, semi-conductor and fine chemical industries: special MNK version available

Type codes, materials

Frame-mounted design	MNK/
Close-coupled design	MNK-B/
Linings:	
Perfluoroalkoxy (PFA)	/F
 Polytetrafluoroethylene (PTFE) 	/F
 PFA-P, highly permeation-resistant 	/F-P
• PFA-L, PTFE-L, antistatic	/F-L
• Polyethylene, ultra-high molecular (PE-UHMW)/E

Operating range

50 Hz operation	60 Hz operation
0.1-600 m³/h	0.1-600 m³/h
(0.4-2650 USgpm)	(0.4-2650 USgpm)
up to 95 m (310 ft) LC	up to 95 m (310 ft) LC

- Operating temperatures: -60/+180 °C (-75/+360 °F)*
- Operating pressures up to 16 bar (235 psi)*
- Solids up to 50 % and gas contents up to 5 %, depending on pump design
- * Higher operating temperatures to more than 200 °C (400 °F) and pressures to 25 bar (360 psi) available on request.

 Closed impeller with flowoptimised vane channels for high efficiency and low NPSH values. The large metal core increases the mechanical strength considerably. Secured screw connection to the shaft.

Thick-walled housing lining

- Anchored in the armouring
- Vacuum-resistant to 0 bar at standstill vacuum
- Full-surface armouring absorbs system pressure and pipe forces and eliminates the need for expansion joints
- Housing drain and heating jacket optional.

(8) Robust plain bearings made

not cause any damage. Reinforced plain bearing

With optional SAFEGLIDE® PLUS

engagement to increase reliability in case of particularly high loads and in critical operating ranges.

dry-running for a brief period will

of pure SSiC



⑦ Plain bearing pedestal and inner magnet assembly with stable metal core, with full and seamless thermoplastic lining. The plain bearing pedestal absorbs all hydraulic forces. (2) The radial rubbing safety surface protects – in the event of a rolling bearing failure – the can from damage by a possibly tumbling drive magnet assembly.

1

2

6

③ Bearing pedestal interior can be monitored with optional leak sensor; suitable for conductive media.

Virgin, unfilled lining plastics

The linings need no stabilising fillers. Therefore:

- considerably easier and more reliable **quality control**
- no reduction in the **permeation** resistance
- pure pharmaceutical and fine chemical media: **no contamina-tion.**

(5) High-performance permanent magnets

Patented magnet attachment.

Non-metallic double can system

- wetted: PTFE, PFA, PFA-P, PFA-L
- pressure-bearing: carbon-fibre reinforced plastic (CFRP)

3

• pressure-resistant, breakproof, high safety reserves

Free from eddy currents

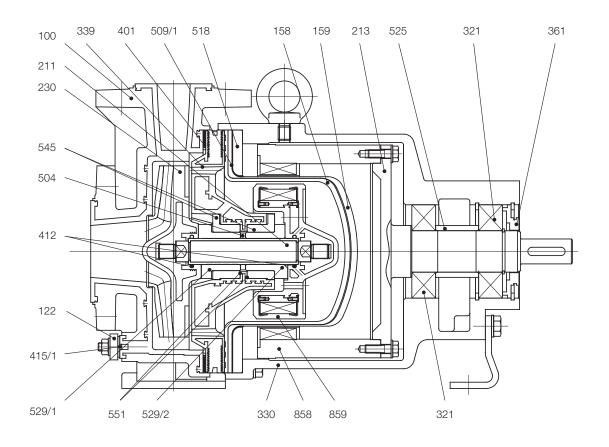
- No heating of the medium
- High secondary corrosion
 resistance
- Optional can monitoring

Solids-laden media

can be conveyed with solids contents of up to 50 % and grain sizes of up to 20 mm. Special pump accessories are required for these applications.

④ High-quality external corrosion protection

Epoxy coating of the pump. Screws and drive shaft made from stainless steel.



Components and materials

Item	Designation	Material
100	Housing	Ductile cast iron EN-JS 1049 [0.7043]/PFA1)
122	Blind cover	Steel
158	Can insert	PTFE
159	Can	Carbon-fibre-reinforced plastic [CFRP]
211	Pump shaft	Stainless steel/PFA ¹⁾
213	Drive shaft	Stainless steel
230	Impeller	PFA ¹⁾ with stainless steel/steel core
321	Radial ball bearing	Long-life grease, optionally: oil-lubricated
330	Bearing pedestal	Ductile cast iron EN-JS 1049 [0.7043]
339	Plain bearing pedestal	Ductile cast iron EN-JS 1049 [0.7043]/PFA ¹⁾
361	Rear bearing cover	Stainless steel
401	Housing gasket	PTFE
412	O-ring	FFKM® [Kalrez® or equivalent]
415/1	Centering gasket	PTFE
504	Distance ring	PTFE
509/1	Intermediate ring	PTFE
518	Support ring	Steel
525	Distance sleeve	Steel
529/545	Bearing sleeve/bearing bush set	SSiC/SSiC, optionally with SAFEGLIDE® PLUS
551	Distance washer	PTFE
858	Drive magnet assembly	Steel, magnets
859	Inner magnet assembly	Steel/PFA ¹⁾ , magnets

¹⁾ PE-UHMW, highly permeation-resistant and antistatic linings on request

Viton®, Kalrez®: TM of DuPont

SAFEGLIDE®: TM Richter Chemie-Technik GmbH

MNK, MNK-B



The pump housing

with ductile cast iron armouring absorbs all the hydraulic and pipework forces to DIN/ISO5199/Europump 1979. In contrast to partially or non-armoured plastic pumps, no expansion joints are required. Flanges with service-minded through holes to DIN, ANSI, BS, JIS.

Available on request:

- Housing drain, also serves as a flushing and monitoring connection.
- Heating jacket, e.g. for crystallising or polymerising media. Can also be retrofitted.



Close-coupled pump

Impeller with curved vanes

The large metal core ensures dimensional stability, even at elevated temperatures and high flow rates. Axial forces are reduced by back vanes.

The metal core is protected by a thick-walled seamless plastic lining. The impeller is secured against loosening if the pump is started up in the wrong direction of rotation or in the case of back-flowing media.



Eddy-current-free double can

The metal-free can system does not induce any eddy currents and thus avoids unnecessary heat generation. Efficiency and operational reliability benefit from this. Even low flow rates or media near their boiling point can therefore be conveyed without the introduction of heat. Optional can and bearing pedestal monitoring increases safety with particularly hazardous media.



Plain bearings of pure SSiC with optional Richter SAFEGLIDE[®] PLUS dry-run-optimisation.

They make a decisive contribution to operational reliability and the long service life of the pump. Richter has gained experience in thousands of applications.

Pure SSiC as a base material produces maximum dimensional stability; the optional Richter SAFEGLIDE® PLUS system offers protection against damage from dryrunning. This optimised feature of the second generation has even withstood dry-run trials lasting 30 to 60 min. (at 2900 rpm).



Plain bearings

SSiC and SAFEGLIDE[®] PLUS are extremely resistant to corrosion and abrasion.

Close-coupled pump MNK-B

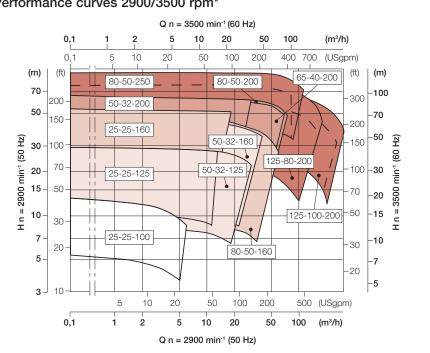
9 MNK sizes are alternatively available as a cost and spacesaving, close-coupled version MNK-B. In terms of performance, the sizes 25-25-100 to 80-50-200 cover most of the applications which arise in chemical processing.

Performance curves

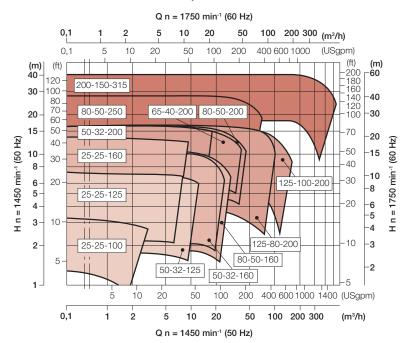
The MNK/MNKA family offers by far the largest application range in the world of all available fluorplastic-lined magnetic drive pumps: Flow rates of up to 600 m³/h (2650 USgpm), delivery heads of up to 140 m (500 ft) LC.

Depending on the pump accessories, the suitability for medium temperatures of -60 to 200 °C (-75 to 400 °F), the extraordinary capability for conveying solids-laden media and the problem-solving options package contribute to its leading market position.

Performance curves 2900/3500 rpm*



Performance curves 1450/1750 rpm*



Presented by:



Richter Chemie-Technik GmbH

Otto-Schott-Str. 2, D-47906 Kempen, Germany Tel. +49(0)2152/146-0, Fax +49(0)2152/146-190 www.richter-ct.com, richter-info@idexcorp.com